Tell us what you think about Healio 🛛 enewsletter Alerts 🔄 RSS Feeds 📑 Apps



Education/CME



Login | Register |
My Saved

Healio	>	Optometry	>	Technology	>	News

News

UBM boosts quality of care for glaucoma practices

Clinical Resources

Books

Meetings

Primary Care Optometry News, August 2013

□ READ OR SUBMIT ARTICLE COMMENTS □ EMAIL □ PRINT □ SA

Ocular coherence tomography is useful for detecting and monitoring glaucoma; however, ultrasound biomicroscopes can reveal more in-depth clinical information.

See Also

All

Clinicians improve care for glaucoma patients with UBM ...

Two clinicians use UBM for specific types of glaucoma ...

Imaging techniques aid diagnosis of glaucoma damage ...

"The UBM is very high resolution. It gives you a clear image and actually goes deeper than OCT," **John A. McCall Jr., OD,** *Primary Care Optometry News* Editorial Board member, said in an interview with PCON. "It allows you to see the cornea, the iris, the angle of the anterior chamber. As a matter of fact, you can image the entire anterior chamber with this instrument.

"You can actually visualize the ciliary body, so if the patient has a ciliary cyst or a malfunctioning or malformed ciliary body, you can see that," he continued.

AAO 2014 VEW 2014 AOA

Featured

McCall uses the Aviso (Quantel) ultrasound biomicroscope (UBM) in his practice.

Recommended for You

Exudative retinal, choroidal changes apparent in patients with severe hypertension

BLOG: Inform, educate, engage

Correlation found between visual field, SD-OCT results

Eye tracking identified as biomarker for brain function

Konan introduces EvokeDx diagnostic platform

Association for Research in Vision and Ophthalmology Highlights from EGS Highlights from Vision Expo East Highlights from SECO



"Similar to how OCT has improved how we are able to image the macula and retinal nerve fiber layer at the cellular level, UBM provides imaging behind the iris, into the ciliary sulcus, the ciliary body, lens, angle and trabecular meshwork," **Randall F. Fuerst, OD, FAAO**, who also uses Quantel's instrument, said in an interview

with PCON. "Recent advances in this technology have made it smaller, easier to use and more powerful, on top of the amazing image clarity.

"Imaging the angle provides almost definitive assessment as to whether anatomically narrowing angle closure is occurring, whether pigmentation is appearing in the trabecular meshwork, lenticular changes inducing phakolytic glaucoma, along with other difficult-to-diagnose conditions such as cystic or tumor formation in the angular structures," he continued. "It can be extremely instructive when visual acuity has dropped and differential diagnosis is needed when assessing how much of the drop is associated with cataract formation as compared to corneal distortion or macular degenerative changes."

"I use it a lot for phacomorphic glaucoma," McCall said. "If a patient has a nuclear sclerotic cataract that is expanding, and the lens is expanding and closing off the angle, the patient has to be watched very closely. As the angle closes, the pressure shoots up, and the patient will fall into phacomorphic glaucoma. It will go away once the cataract is removed, but he or she needs to be monitored closely until that happens. And UBM is a great way to do that."

UBM is reimbursable under a number of anterior segment disease codes, Fuerst said.

"The CPT 76513 (ophthalmic ultrasound, diagnostic; anterior segment ultrasound [immersion] water bath B-scan; or high-resolution biomicroscopy) describes this service," Fuerst said. "It is paid as a 'per eye' service, so the 'R' and 'L' modifiers are necessary."

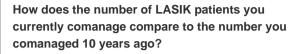


This UBM image shows a tumor behind the iris that is causing narrowing of the angle.

McCall added: "The Aviso has the highest return on investment of any instrument in my practice and any instrument that I know."

Another benefit of using the UBM, according to PCON Editorial Board member **J. James Thimons, OD,** is that other tests — gonioscopy, for example are not exclusionary for reimbursement on same-day visits.

"Gonioscopy and UBM can be performed



I comanage more LASIK patients.

I comanage fewer LASIK patients.

I comanage about the same number of LASIK patients.



View Results

View past polls »

□ Meetings & Courses

Search Healio's robust listing of national and international medical meetings.

Find a meeting

Submit a meeting

Advertisement

http://www.healio.com/optometry/technology/news/print/primary-care-optometry-news/%7B0ad546f7-244c-4a88-9824-f38dd21416ea%7D/ubm-boosts-quality-of-care-for-glaucoma-practices [20/01/2015 16:10:13]

Image: Quantel

on the same day because they provide complementary information," Thimons said in an interview. "Sometimes it's very helpful to perform gonioscopy and assess

the angle in a light-simulated situation, then do the UBM in total darkness, which is the only way to see the difference in the anatomy.

"As a result, it becomes very helpful in identifying the contribution of mixed-mechanism glaucoma, where you have both open and narrow angle disease simultaneously," he continued. "Many patients start with open angle glaucoma and then, over time, develop the phacomorphic component, which narrows off the angle. This is an eye that's much more difficult to manage and requires a more detailed diagnostic assessment."



READ OR SUBMIT ARTICLE COMMENTS
 EMAIL
 PRINT

Recent News

Exudative retinal, choroidal changes apparent in patients with severe hypertension

BLOG: Inform, educate, engage

Correlation found between visual field, SD-OCT results

Editor's Picks

RELATED NEWS



FROM THE EDITOR ODs must 'find a fix' for myopia

MEETING NEWS COVERAGE

Bifocal contacts effective for myopia control, study finds

PCON CE

Numerous therapies exist to control IOP, delay glaucoma progression

CLINICAL RESOURCES

itj in the journals

This feature offers timely executive summaries of the most relevant journals in optometry.

READ MORE

»

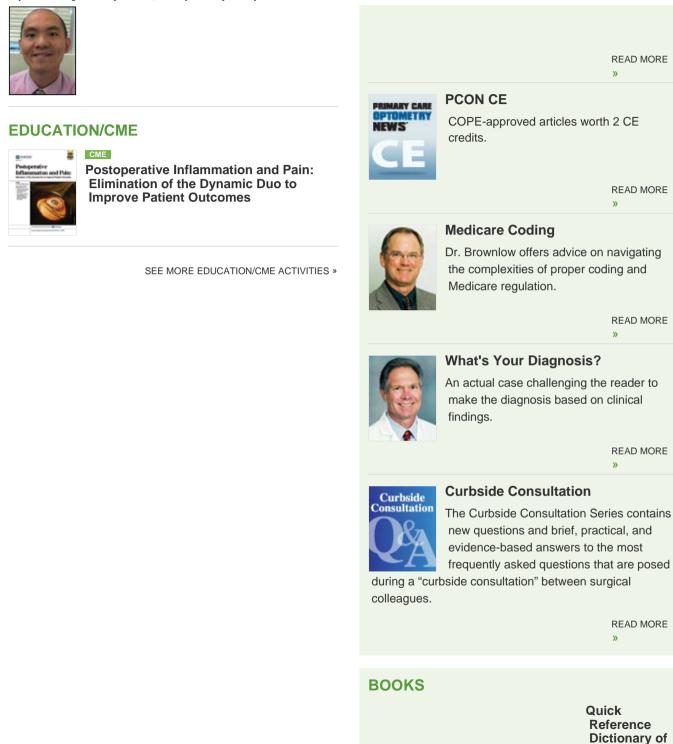
medblog

You can find out "What your colleagues are saying today" by reading Healio's award-winning MedBlog. MedBlog is the home of more than 40 physician and professional blogs in nine medical specialties.


	ł	R	e	s	0	ι	11	ſ	20	e	s		fı	Ċ	D	n	n	I	r	1	d	lu	J	s	t	r	у	,																	
	-			-		-			-	-		-			-			-	-					-	-			-	-	 	-	-	 	 -	-	 -	 -	 -	 	 -	 	 	 	 	

Most Recently Published





http://www.healio.com/optometry/technology/news/print/primary-care-optometry-news/%7B0ad546f7-244c-4a88-9824-f38dd21416ea%7D/ubm-boosts-quality-of-care-for-glaucoma-practices[20/01/2015 16:10:13]



HEALIO SPECIALTIES

Adolescent Medicine	Internal Medicine
Aesthetics	Nursing
Allergy/Immunology	Occupational Therapy
Athletic Training	Ophthalmology
Cardiology	Optometry
Dermatology	Orthopedics

ACCOUNT INFORMATION

Website Registration Login Update Publication Mailing Address Subscribe Or Buy Help

LEGAL

Medical Disclaimer Privacy Policy Editorial Policy and Philosophy Terms and Conditions Permissions

http://www.healio.com/optometry/technology/news/print/primary-care-optometry-news/%7B0ad546f7-244c-4a88-9824-f38dd21416ea%7D/ubm-boosts-quality-of-care-for-glaucoma-practices [20/01/2015 16:10:13] http://www.healio.com/optometry-news/print/primary-care-optometry-news/print/primary-care-optometry-news/print/primary-care-optometry-news/print/primary-care-optometry-news/print/primary-care-optometry-news/print/primary-care-optometry-news/print/primary-care-optometry-news/print/primary-care-optometry-news/print/primary-care-optometry-news/print/primary-care-optometry-news/print/primary-care-optometry-news/print/primary-care-optowary-care-optowary-care-optowary-care-optowary-care-optowary-care-optowary-care-optowary-care-optowary-care-optowary-care-optowary-care-optowary-care-optowary-care-optowary-care-optowary-care-optowary-care-optowary-care-optowary-ca

 ······									
Endocrinology	Orthotics/Prosthetics	HEALIO.COM	CONNECT WITH HEALIO						
Family Medicine	Pediatrics	About Healio	✓ Twitter						
Gastroenterology	Physical Therapy	Publications	Facebook						
Geriatric Medicine	Psychiatry	Editorial Board	in Linked In						
Hematology/Oncology	Rheumatology	Contact the News Desk	8 Google+						
Hepatology	Spine Surgery	Contact Us	RSS Feed						
Infectious Disease	Sports Medicine	About the Wyanoke Group							
		Healio Jobs							
		Advertising Information							
Healio		Reprints							
©2015 All Rights Reserved.		Sitemap							

Tell us what you think about Healio 🛛 enewsletter Alerts 🔅 RSS Feeds 💆 Apps





Healio > Optometry > Technology > News

UBM boosts quality of care for glaucoma practices

Primary Care Optometry News, August 2013

READ OR SUBMIT ARTICLE COMMENTS
 EMAIL
 PRINT
 SAVE

It is also beneficial for large glaucoma practices with diverse ethnic and racial population bases, such as Thimons' practice, because ethnicity changes the dynamics of the diagnosis in a significant way, he said.

See Also

Clinicians improve care for glaucoma patients with UBM ...

Two clinicians use UBM for specific types of glaucoma ...

Imaging techniques aid diagnosis of glaucoma damage ...

Featured AAO 2014 VEW 2014 AOA Several studies have shown that patients with Latino and Asian heritage are much more likely to present with narrow angle glaucoma and mixedmechanism disease, according to Thimons.

"It's important to have instrumentation that allows for an accurate assessment of the angle in an ongoing fashion, and also, subsequently, in a dynamic fashion that does not involve the use of light energy, which artificially alters the angle anatomy," he said.

Thimons said he primarily uses the Aviso UBM in his practice to look at the angle without stimulating it with light to get a true sense of the contribution of the anterior chamber's anatomy to the overall IOP.

Recommended for You

Exudative retinal, choroidal changes apparent in patients with severe hypertension

BLOG: Inform, educate, engage

Correlation found between visual field, SD-OCT results

Eye tracking identified as biomarker for brain function

Konan introduces EvokeDx diagnostic platform

Association for Research in Vision and Ophthalmology Highlights from EGS Highlights from Vision Expo East Highlights from SECO



"It's been a wonderful addition to the office," he said. "In a busy practice like mine, I normally use it several times per day. It's invaluable."

The instrument increases your diagnostic capabilities, Thimons said, and can help improve glaucoma management in any practice.

"Granted, it's like anything else," McCall said. "It has to be medically necessary and it has to give you some good useable clinical information, but it really does a good job. Bottom line: if you've got any kind of a glaucoma practice, you could utilize this instrument." – by Daniel R. Morgan

For more information:

John A. McCall Jr., OD, a member of the Primary Care Optometry News Editorial Board and senior vice president of vendor relations for Vision Source, is in private practice in Crockett, Texas. He can be reached at 711 East Goliad Ave., Crockett, TX 75835; (936) 544-3763; jmccall@visionsource.com.

J. James Thimons, OD, a member of the PCON Editorial Board, can be reached at Ophthalmic Consultants of Connecticut, 75 Kings Highway Cutoff, Fairfield, CT 06430; (203) 366-8000; jimthimons@gmail.com.

Randall F. Fuerst, OD, FAAO, can be reached at 5959 Greenback Lane #130, Citrus Heights, CA 95621; (916) 726-1818; rfuerst@gmail.com.

Disclosures: Fuerst and McCall have no relevant financial interests to disclose. Thimons has lectured on behalf of Quantel.



□ READ OR SUBMIT ARTICLE COMMENTS □ EMAIL □ PRINT

Recent News

Exudative retinal, choroidal changes apparent in patients with severe hypertension

BLOG: Inform, educate, engage

Correlation found between visual field, SD-OCT results

Editor's Picks

RELATED NEWS

CLINICAL RESOURCES

Advertisement

□ Submit a meeting

How does the number of LASIK patients you currently comanage compare to the number you comanaged 10 years ago?

I comanage more LASIK patients.

I comanage fewer LASIK patients.

I comanage about the same number of LASIK patients.



View Results

View past polls »

Meetings & Courses

□ Find a meeting

international medical meetings.

Search Healio's robust listing of national and

http://www.healio.com/optometry/technology/news/print/primary-care-optometry-news/%7B0ad546f7-244c-4a88-9824-f38dd21416ea%7D/ubm-boosts-quality-of-care-for-glaucoma-practices?Filter=&page=1[20/01/2015 16:09:40]



FROM THE EDITOR

ODs must 'find a fix' for myopia

MEETING NEWS COVERAGE

Bifocal contacts effective for myopia control, study finds



PCON CE

Numerous therapies exist to control IOP, delay glaucoma progression

EDUCATION/CME

@14000	
Postoperative Inflammation and Painc	F

Postoperative Inflammation and Pain: Elimination of the Dynamic Duo to Improve Patient Outcomes

SEE MORE EDUCATION/CME ACTIVITIES »

itj in the journals

This feature offers timely executive summaries of the most relevant journals in optometry.

READ MORE

medblog

You can find out "What your colleagues are saying today" by reading Healio's award-winning MedBlog. MedBlog is the home of more than 40 physician and professional blogs in nine medical specialties.



»

PRIMARY CARE OPTOMETRY



COPE-approved articles worth 2 CE credits.

READ MORE

Medicare Coding

Dr. Brownlow offers advice on navigating the complexities of proper coding and Medicare regulation.

READ MORE

»

»



What's Your Diagnosis?

An actual case challenging the reader to make the diagnosis based on clinical findings.

READ MORE

Curbside Consultation

The Curbside Consultation Series contains new questions and brief, practical, and evidence-based answers to the most frequently asked questions that are posed

Resources from Industry

Most Recently Published




Meta-analysis finds diabetes linked to increased risk for glaucoma

Clinical trials accumulate data for novel anti-VEGF

DMEK yields fast visual recovery for endothelial dysfunction

MORE PUBLICATIONS »

http://www.healio.com/optometry/technology/news/print/primary-care-optometry-news/%7B0ad546f7-244c-4a88-9824-f38dd21416ea%7D/ubm-boosts-quality-of-care-for-glaucoma-practices?Filter=&page=1[20/01/2015 16:09:40]



HEALIO SPECIALTIES

Adolescent Medicine Aesthetics Allergy/Immunology Athletic Training Cardiology Dermatology Endocrinology Family Medicine Gastroenterology Geriatric Medicine Hematology/Oncology Hepatology Infectious Disease

Internal Medicine Nursing Occupational Therapy Ophthalmology Optometry Orthopedics Orthotics/Prosthetics Pediatrics Physical Therapy Psychiatry Rheumatology Spine Surgery Sports Medicine

Healio Contraction Contractic Contracti

ACCOUNT INFORMATION

Website Registration Login Update Publication Mailing Address Subscribe Or Buy Help

HEALIO.COM

About Healio Publications Editorial Board Contact the News Desk Contact Us About the Wyanoke Group Healio Jobs Advertising Information Reprints Sitemap

LEGAL

Medical Disclaimer Privacy Policy Editorial Policy and Philosophy Terms and Conditions Permissions

CONNECT WITH HEALIO

Twitter
 Facebook
 Linked In
 Google+
 RSS Feed