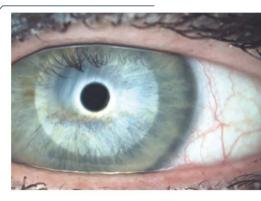
COMPLETE DIAGNOSIS OF DRY EYE

LACRYDIAG

INTERFEROMETRY

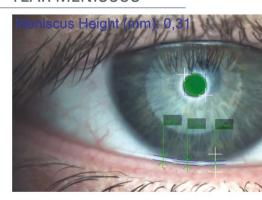
4 Non-contact exams meeting the criteria of DEWS 2*



N.I.B.U.T.




TEAR MENISCUS



MEIBOGRAPHY









LACRYDIAG

EVOLUTION OF MEIBOMIAN GLAND DYSFUNCTION

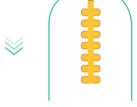


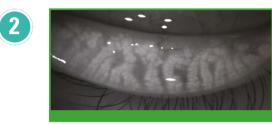




Clogged glands

No loss








0 to 25% loss







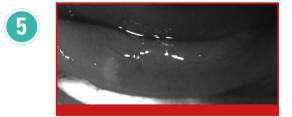




Disappearance of glands

50 to 75% loss





75 to 100% loss